




Auflage: 1. Auflage 2023
Seiten: 184
Abbildungen: 772
Einband: Hardcover; 21.6 x 28 cm
ISBN: 978-0-86715-944-8
Artikelnr.: 7793
Erschienen: August 2023


Preis **£268.00**
Änderungen vorbehalten!


Quintessence Publishing Company, Ltd.

 Grafton Road
KT3 3AB New Malden, Surrey
Vereinigtes Königreich von Großbritannien und
Nordirland

 +44 (0)20 8949 6087

 +44 (0)20 8336 1484

 info@quintpub.co.uk

 <https://www.quintessence-publishing.com/gbr/en>

Buch-Information

Autoren: Roberto Pistilli / Pietro Felice
Titel: Anatomy and Surgery of the Mandible
Kurztext:

For every surgeon, knowledge of the anatomy is a crowning achievement that goes hand in hand with the expertise to manage surgical difficulties. Most surgeons will tell you that such knowledge can only be obtained through anatomical dissection. However, the next best thing is this book. The authors have crafted an exceptional guide to surgical anatomy of the oral cavity that includes examples of everyday clinical scenarios as well as surgical complications that can arise. The focus of this volume is on the mandibular fossae, the lower lip, the mental foramen, the symphysis and body of the mandible, the retromolar region, and the ascending ramus. Each area is explained using detailed cadaver dissections and clinical and radiographic images. This book also includes more than 60 videos throughout to demonstrate anatomical dissections and surgical procedures.

Contents

Chapter 1. Perioral Anatomical Spaces
Chapter 2. Lower Lip
Chapter 3. Mandibular Symphysis: Mental Foramina and Interforaminal Region
Chapter 4. Posterior Vestibular Fornix of the Mandible
Chapter 5. Vestibular and lingual Surfaces of the Mandibular Body
Chapter 6. Mandibular Body and Mandibular Nerve Region
Chapter 7. Retromolar Trigone and Lingual Nerve
Chapter 8. Medial Surface of the Mandibular Ramus
Chapter 9. Floor of the Mouth and Tongue

Fachgebiet(e): Oralchirurgie